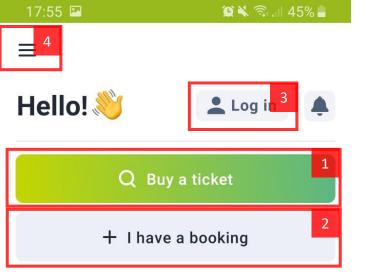
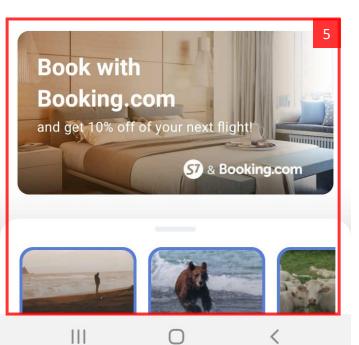
S7

Competitive Benchmark





Frontpage

1. Buy a ticket button

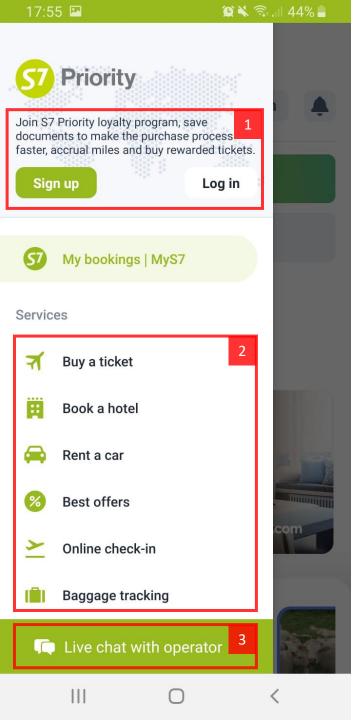
+ The button stands out and is easy to spot. Likely the first thing the user will notice.

2. I have a booking button

+ This button is likely context sensitive. When the user checks in, it likely changes to "boarding pass". Therefore this is an efficient use of space.

- 3. Log in button
 - + No major functions are locked behind login.
 - + The button is easy to notice
- 4. Menu

+ The menu contains shortcuts to all the major functions. (See next page)



Menu

1. Sign up and login

- Just like the rest of the menu this is likely a duplicate of login on the frontpage. However the text seems to imply this is login specifically for S7 priority. Does that mean it's for logging in specifically for members of the loyalty program?

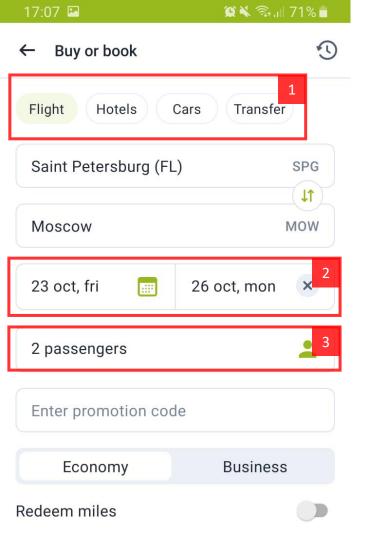
2. Services

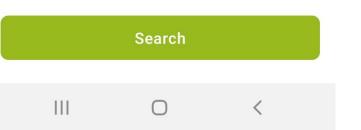
+ Shortcuts to all the major functions. Best Offers button clearly communicate it will have discounted deals.

+ Menu has 6 items, which is a good number, not too busy.

3. Live Chat

+ Everyone who opened the menu would have noticed there is live chat, which is very reassuring. If something unexpected happens, customers are less likely to panic because they already know where to click to get help immediately.





Search

1. Search Type

- User clicked on a button "buy ticket" inside an airline app. But gets a choice to book a hotel or rent a car. Misleading

2. Dates

- App pre-fills departure date with today's date. Very strange.

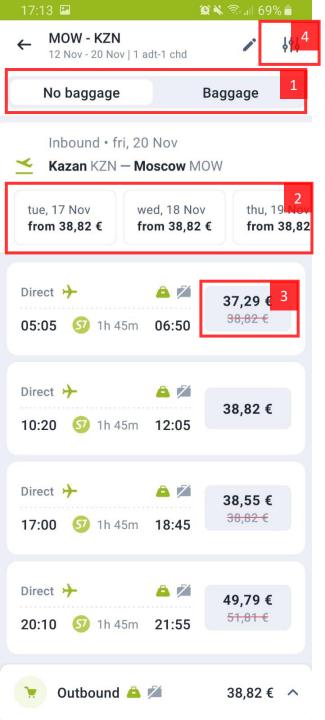
3. Passengers

- Not clear what types of passengers



Select Dates

- 1. Price Legend
 - + Lets users see which days give a better deal at a glance.
 - Very poor granularity
 - Subjective. What is the definition of cheap for example? Not transparent
- 2. Dates
 - + Lets user reset a date ← Choose dates - For some reason not possible to reset first date. Cheap - Redundant information fri mon tue wed thu sat sun Interesting way to select one way trip: 2 3 5 9 10 11 12 13 14 15 19 20 21 22 16 18 23 24 25 26 27 28 29 . 30 From 2 565 P one way for 1 passenger thu, 12 november Outbound I DON'T NEED A RETURN TICKET 111 \bigcirc <



Select Ticket

1. Baggage

? Is this the correct screen to select baggage?

2. Date Select

- Poorly formatted. Takes user time to find or identify it.

111

 \bigcirc

3. Ticket Price

+ Shows discount

4. Search parameters
+ Out of the way
+ Gives lots of useful options:

17:10 🖬		黛 🔌 🗊 💷 70% 💼	17:	10 🖬		😰 ¥ 🛸 🗐 70%
- Search pa	rameters		←	Search p	arameters	
Filters	Sort	Currencies	F	ilters	Sort	Currencies
All flights				Sort by: By depar	ture time, direc	et first
Direct flig	nts		0	Duration		
One transf	fer		0	Departure	e time \land	
] Two trans	sfers		0	Departur	re time 🔸	
All airlines	3		0	Price	↑	
Only S7 Ai	rlines		0	Price	¥	
0						

111

 \bigcirc

<

17:	13 🖪	🔉 🔌 🧙 ៧ 69
÷	Moscow - Kazan 1 adt-1 chd Economy Basic	

Outbound • thu, 12 Nov		Change
Direct 🔶		a 🞽
14:40	37 1h 35m	16:15
Inbound • fri, 20 Nov		Change
Direct 🔶		a й
17:00	<u> </u> 1h 45m	18:45

Your fare

Economy Basic 📤 🞽 📀 👤	Eco	
 Carry-on luggage: 10 kg 		
Checked baggage for additional fee		
 Seat selection for additional fee 		
 Changes for additional fee 		
• Non-refundable		
TOTAL WITH DISCOUNT: 79,09 EUR		

Select Ticket (2)

1. Fare Type

+ Shows all the necessary fare information without having to go to a different screen

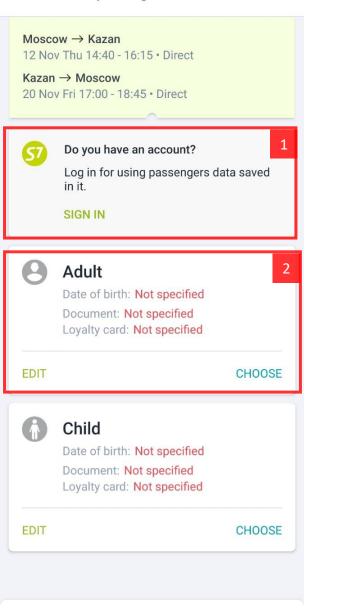
- Somewhat awkward to scroll
- 2. Total
 - + Clickable: opens fare breakdown: -----
 - Not clear that it can be expanded.
 - Inconsistent. On other screens uses arrow icon. But here uses a little horizontal bar.

17:14 🗳	😰 🔌 🧊 л 69% 💼
← Moscow - Kazan 1 adt-1 chd Economy Ba	sic
14:40 😏 1h 3	5m 16:15
Inbound • fri, 20 Nov	Change
Total with discount: 79,09 EUR	3
SPriority Attention! Miles are accrued wi	+1 000 miles (i)
Flight	79,09 EUR 79,36 EUR
12 November 14:40 DME – 1 20 November 17:00 KZN – 18	
1 adult 1 child	32 EUR 24 EUR
Taxes and Fees >	23,36 EUR 🚫
Discount	0,27 EUR
Do you have a promo code Use it and get a discount.	?
	<

17:15 🖾

😰 🔧 🖘 💷 69% 💼

← Choose passengers



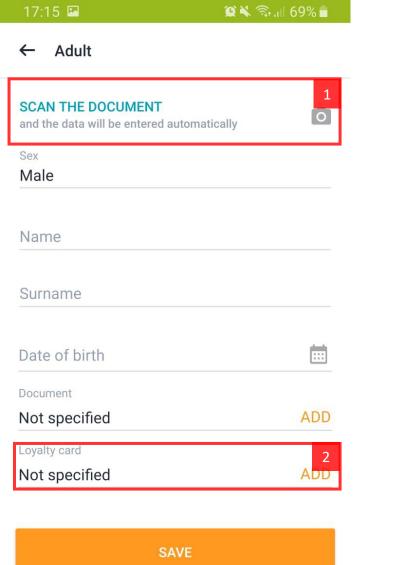
Passenger Details

1. Sign In

? Is it possible to save details without signing in?

2. Details

- Have to go to another screen to enter details of each passenger.



111


Ο

<

Passenger Details Input

- 1. Scan Documents
 - + Great time-saving feature.
 - Maybe its not secure to let an app handle your passport scans?
- 2. Loyalty card

? Is loyalty card passenger-specific or account specific?



Choosing Seat

1. Seats

+ Lets user automatically place the second passenger next to them: -

- No information about price

- 2. Loyalty card
 - + Interface can handle lots of passengers

